

# **Krung Thai Bank**

Krung Thai Bank Public Company Limited

### Tue, Apr 30, 2024



Bloomberg KTB TB Reuters KTB.BK



## Upside risk on NIM and credit cost

We see upside risk to NIM as there may be no policy rate cut this year and to credit cost from its de-risked loan portfolio, with a potential hike in dividend payout ratio. We thus keep our rating at Outperform with an unchanged TP of Bt22, backed by: 1) cheap valuation with good dividend yield, 2) lower asset quality risk than peers and 3) continuing earnings recovery as credit cost eases.

### Catalysts.

- NIM upside, despite a cut in lending interest rates for vulnerable clients. We see a 3-5 bps upside risk to 2024F NIM from the chance that policy rate will not be cut this year, as suggested by the MPC's latest minutes, as we factored a 50 bps cut in policy rate and lending interest rates (MLR, MOR, MRR) into our 2024F NIM of 3.12% (-10 bps). KTB will cut lending interest rates (MLR, MOR, MRR) by 25 bps for six months (May 16 to Nov 15) for 300,000 accounts held by those in "vulnerable groups", equivalent to loans of Bt200bn (8% of total loans). It was the only bank that saw a QoQ fall (-3 bps QoQ) in cost of funds in 1Q24 on a low 20% proportion of time deposits and fewer deposit campaigns.
- Easing credit cost with upside risk. KTB maintains its goal to reduce credit cost to 1.2-1.3% in 2024 (vs. 1.24% in 1Q24) from 1.43% in 2023, with low NPL formation in 1Q24. As 2024F loan growth is expected to be driven by government loans (which need no ECL), there is a chance 2024F credit cost will come in below our forecast of 1.3%. In 4Q23, it set aside 100% ECL against loans to ITD and its supply chain. Its LLR coverage of 175% (the sector's third highest) in 1Q24 was in line with its target of >170%.
- **Recovering loan growth, de-risking loan portfolio.** KTB maintains its 2024 loan growth target at 3% in 2024 vs. -1% in 2023. 1Q24 loan growth was 1.6%, for the most part from government loans with a small increase in personal and mortgage loans and a decrease in SME loans, in line with its goal of de-risking its portfolio. As a state-owned bank, it is best positioned to tap government loans, on which risk-adjusted return is similar to or slightly better than that of corporate loans in some segments.
- Worst is over for loss on NPAs. KTB saw a big jump in loss on NPAs in 4Q23 and 1Q24 as it reviewed a revaluation of all NPAs, which is nearly completed It expects loss on NPAs to be substantially lower QoQ in 2Q24.
- **Potential hike in dividend payout.** The bank is considering lifting its dividend payout ratio to pre-COVID level of 35-38% vs. 33% in 2023. Assuming a 35% payout ratio, we forecast DPS of Bt0.97 for 2024, equivalent to 5.8% yield.

**Action & recommendation.** We keep KTB as Outperform with an unchanged TP of Bt22 (based on 0.7x PBV derived from 7% L-T ROE, 1% L-T growth, 9.6% cost of equity), in recognition of: 1) cheap valuation with good dividend yield, 2) lower asset quality risk than peers, and 3) continued earnings recovery.

**Key risks:** 1) Asset quality risk from uneven economic recovery, 2) slower loan growth from weaker GDP than expectation, 3) ESG risk from market conduct and regulatory risk.

### **Forecasts and valuation**

Year to 31 Dec	Unit	2022	2023	2024F	2025F	2026F
Net profit	(Bt mn)	33,698	36,616	38,600	40,923	45,181
EPS	(Bt)	2.41	2.62	2.76	2.93	3.23
BVPS	(Bt)	26.91	28.78	30.97	32.93	35.13
DPS	(Bt)	0.68	0.87	0.97	1.02	1.13
P/E	(x)	6.89	6.34	6.01	5.67	5.14
EPS growth	(%)	56.09	8.66	5.42	6.02	10.41
P/BV	(x)	0.62	0.58	0.54	0.50	0.47
ROE	(%)	9.15	9.40	9.24	9.16	9.50
Dividend yield	(%)	4.11	5.23	5.82	6.17	6.81

Source: InnovestX Research

See the end of this report for disclaimer

### **Tactical: OUTPERFORM**

### (3-month)

### Stock data

Last close (Apr 29) (Bt)	16.60
Target price (Bt)	22.00
Mkt cap (Btbn)	232.00
Mkt cap (US\$mn)	6,272
Beta	L

вета	L
Mkt cap (%) SET	1.38
Sector % SET	10.54
Shares issued (mn)	13,976
Par value (Bt)	5.15
12-m high / low (Bt)	20.5 / 15.4
Avg. daily 6m (US\$mn)	24.86
Foreign limit / actual (%)	25 / 9
Free float (%)	44.9
Dividend policy (%)	~ 40

Share performance							
(%)	1M	3M	12M				
Absolute	(2.4)	3.1	(7.8)				
Relative to SET	(1.2)	4.0	3.5				
Source, SET InnovestY Pessarch							

Source: SET, InnovestX Research

2023 Sustainability/2022 ESG S	core
SET ESG Ratings	AAA
<b>ESG Bloomberg Rank in the sector</b>	
ESG Score Rank	1/12
Environmental Score Rank	1/12
Social Score Rank	1/12
Governance Score Rank	5/12

#### **ESG** comment

With SET ESG ratings of AAA, KTB's ESG score is above the sector average on all fronts.

Source: Bloomberg Finance L.P.

### Analyst

### Kittima Sattayapan, CFA

Fundamental Investment Analyst on Securities (66-2) 949-1003 kittima.sattayapan@scb.co.th



### Value proposition

KTB is a state-owned bank and ranks third largest in terms of consolidated assets. Loan breakdown shows 45% retail loans, 29% corporate loans, 15% government-related loans and 11% SME loans. Its deposit mix is comprised of 80% current & savings deposits and 15% term deposits.

### **Business outlook**

Despite a drag by a narrowing in NIM (-10 bps in 2024) from our conservative assumption of a 50 bps cut in policy rate in 2024, we expect a gradual earnings recovery at 5% in 2024, underpinned by easing credit cost (-8 bps in 2024), 3% loan and 6% non-NII growth from fee income and bad debt recovery.

Bullish views	Bearish views
1. Easing credit cost with lower asset quality risk than peers	1. Narrowed NIM from a possibility of a 50 bps cut in policy rate.

2. Gradual growth in loan and fee income.

### **Key catalysts**

Factor	Event	Impact	Comment
Rising asset quality risk	Global economic slowdown and uneven economic recovery.	Negative	High LLR coverage to cope with uncertainties.
NIM upside risk	No policy rate cuts.	Positive	Expect 2-3 bps upside on NIM

### **Sensitivity analysis**

Factor	Earnings impact	TP impact
1ppt change in loan growth	1.6%	BtO.1/sh.
5 bps change in NIM	5.8%	BtO.5/sh.
10 bps change in credit cost	9.8%	Bt1/sh.

### Krung Thai Bank PLC

### **Our view on ESG**

We view that KTB provides concrete targets on environmental and social issues with a committed timeline and actual performance relative to its targets. We view KTB's management and governance as high satisfactory, with a decent board of directors. We see an ESG risk on market conduct.

### **EGS Disclosure Score**

Bloomberg ESG Score	66.44 (2022)		CG Rating	DJSI	SETESG	SET ESG Ratings		
Rank in Sector	1/12	KTB	5	No	Yes	AAA		
		Source:	Source: Thai Institute of Directors (IOD), SET					

### Environmental Issue (E)

### • KTB's environmental policies:

1) Efficient use of resources and environmental management within the Bank's operations, covering energy consumption, electricity consumption, water consumption, waste management as well as Scope 1, 2 and 3 greenhouse gas (GHG) emissions and supporting Thailand's commitment to Carbon Neutrality and Net Zero Emission.

2) Environmental responsibility throughout its value chain, including responsible lending, that is, incorporating sustainability concepts into credit criteria. Additionally, the development of financial products and services are environmentally friendly (Green Lending), leading to a trend of reducing the Bank's Financed Emissions. As a result, this is in line with climate change risk management guidelines.

### Governance Issue (G)

- As of YE2023, KTB had 10 directors, comprising 1 executive director and 9 non-executive directors whereby 5 of them are independent directors (50% percent of the total directors), exceeding the requirements of SEC of at least one-third of the Board must be Independent Directors, and must not be less than 3 persons. The Board of Directors is diverse, consisting of 1 female member (as an Independent Director). Apart from the Independent Director Committee, it also appointed the Audit Committee, which consists of 3 Independent Directors.
- In 2023, the Board of Directors has approved the strategic plans for good governance and sustainability for the period 2023-2027, involving an upgrade in implementation, guided by the mission: 'Being number one in good governance and corporate governance under the Zero Tolerance Policy', and advancing towards 'Sustainable Krungthai'.

#### Social Issue (S)

- KTB has established the implementation framework for Corporate Social Responsibility (CSR) and Creating Shared Value (CSV) with a 5-year long-term master plan through the implementation of various projects, such as the Krungthai Loves Community Project, that provides knowledge to the communities nationwide for developing local products, managing the naturebalanced tourism, basic financial and marketing literacy, etc. Additionally, it has cooperated with the United Nations Development Program (UNDP) to develop biodiversity in communities and the Green Financing projects that provide financial support to low-carbon businesses, etc.
- In 2023, it conducted Human Rights Due Diligence covering its business operations and supply chain in Thailand, in compliance with the UN Guiding Principles on Business and Human Rights (UNGP) and the National Action Plan on Business and Human Rights (NAP).

### ESG Disclosure Score

	2021	2022
ESG Disclosure Score	57.25	66.44
Environment	42.01	47.66
GHG Scope 1	11.57	14.10
GHG Scope 2 Location-Based	44.77	42.12
GHG Scope 3	9.95	27.26
Total Energy Consumption	179.97	137.19
Total Waste	1.40	1.27
Water Consumption	121.08	118.67
Social	42.26	64.24
Community Spending	310.68	140.88
Number of Customer Complaints	35,416	14,208
Pct Women in Management	37.21	39.29
Pct Women in Workforce	70.38	71.28
Number of Employees - CSR	18,937	17,157
Employee Turnover Pct	9.11	12.39
Total Hours Spent by Firm - Employee Training	2,102,850	1,350,850
Governance	97 26	97 26

Governance	87.36	87.36
Size of the Board	12	12
Number of Executives / Company Managers	19	19
Number of Non Executive Directors on Board	8	11
Number of Female Executives	3	3
Number of Women on Board	2	2
Number of Independent Directors	6	6

Source: Bloomberg Finance L.P.

#### Disclaimer

Bloomberg ESG Disclosure Scores rate companies on their level of disclosure of ESG data. Bloomberg offers four disclosure scores, for overall ESG, as well as Environmental, Social, and Governance. To review the fully transparent methodology, calculate disclosure scores for any company, and compare a company's scores vs its peers, see ESG Disclosure Score Model in Bloomberg.

### Krung Thai Bank PLC



### **Profit and Loss Statement**



Tiont and E055 Otatement									
FY December 31	Unit	2019	2020	2021	2022	2023	2024F	2025F	2026F
Interest & dividend income	(Btmn)	122,972	112,837	104,832	113,475	152,369	156,348	155,148	161,789
Interest expense	(Btmn)	34,655	24,494	21,460	23,070	38,949	43,509	42,222	43,350
Net interest income	(Btmn)	88,316	88,343	83,372	90,405	113,419	112,840	112,926	118,439
Non-interest income	(Btmn)	35,917	31,844	31,368	33,891	34,692	36,720	37,860	38,845
Non-interest expenses	(Btmn)	62,474	53,465	52,731	54,771	62,157	64,390	64,226	65,352
Pre-provision profit	(Btmn)	61,759	66,722	62,009	69,525	85,955	85,170	86,559	91,933
Provision	(Btmn)	23,814	44,903	32,524	24,338	37,085	33,997	32,483	32,533
Pre-tax profit	(Btmn)	37,946	21,819	29,485	45,188	48,870	51,173	54,077	59,400
Тах	(Btmn)	7,233	4,441	5,975	9,077	9,902	10,235	10,815	11,880
Equities & minority interest	(Btmn)	1,429	647	1,921	2,413	2,352	2,338	2,338	2,338
Core net profit	(Btmn)	29,284	16,732	21,588	33,698	36,616	38,600	40,923	45,181
Extra item	(Btmn)	0	0	0	0	0	0	0	0
Net profit	(Btmn)	29,284	16,732	21,588	33,698	36,616	38,600	40,923	45,181
EPS	(Bt)	2.09	1.20	1.54	2.41	2.62	2.76	2.93	3.23
DPS	(Bt)	0.75	0.28	0.42	0.68	0.87	0.97	1.02	1.13

### **Balance Sheet**

Unit	2019	2020	2021	2022	2023	2024F	2025F	2026F
(Btmn)	68,434	68,161	63,544	61,591	55,626	61,124	62,759	63,655
(Btmn)	338,771	519,631	469,216	550,941	701,162	581,776	610,864	641,408
(Btmn)	426,174	360,112	382,055	322,942	303,186	411,980	411,980	411,980
(Btmn)	2,089,874	2,331,998	2,628,963	2,592,838	2,576,516	2,653,811	2,759,964	2,897,962
(Btmn)	5,155	16,199	20,579	25,373	22,909	22,909	22,909	22,909
(Btmn)	135,268	150,523	173,322	174,379	173,317	192,398	212,311	233,818
(Btmn)	1,959,761	2,197,674	2,476,220	2,443,832	2,426,108	2,484,322	2,570,562	2,687,053
(Btmn)	3,012,216	3,327,780	3,556,745	3,592,410	3,677,700	3,734,739	3,855,719	4,007,768
(Btmn)	2,155,865	2,463,225	2,614,747	2,590,236	2,646,872	2,673,340	2,766,907	2,888,098
(Btmn)	215,823	274,566	296,344	277,099	282,696	282,696	282,696	282,696
(Btmn)	96,841	86,564	133,817	151,172	160,839	160,839	160,839	160,839
(Btmn)	2,663,890	2,972,717	3,182,633	3,199,847	3,256,853	3,283,322	3,376,889	3,498,080
(Btmn)	10,039	11,561	14,059	16,267	18,470	18,470	18,470	18,470
(Btmn)	72,005	72,005	72,005	72,005	72,005	72,005	72,005	72,005
(Btmn)	338,287	343,503	360,053	376,296	402,376	432,946	460,360	491,218
(Bt)	24.20	24.57	25.75	26.91	28.78	30.97	32.93	35.13
	(Btmn) (Btmn) (Btmn) (Btmn) (Btmn) (Btmn) (Btmn) (Btmn) (Btmn) (Btmn) (Btmn) (Btmn) (Btmn) (Btmn)	(Btmn) 68,434   (Btmn) 338,771   (Btmn) 426,174   (Btmn) <b>2,089,874</b> (Btmn) 5,155   (Btmn) 135,268   (Btmn) 135,268   (Btmn) <b>3,012,216</b> (Btmn) 2,155,865   (Btmn) 215,823   (Btmn) 96,841   (Btmn) 10,039   (Btmn) 72,005   (Btmn) 338,287	(Btmn) 68,434 68,161   (Btmn) 338,771 519,631   (Btmn) 426,174 360,112   (Btmn) 2,089,874 2,331,998   (Btmn) 5,155 16,199   (Btmn) 135,268 150,523   (Btmn) 1,959,761 2,197,674   (Btmn) 3,012,216 3,327,780   (Btmn) 2,155,865 2,463,225   (Btmn) 215,823 274,566   (Btmn) 96,841 86,564   (Btmn) 10,039 11,561   (Btmn) 10,039 11,561   (Btmn) 72,005 72,005   (Btmn) 72,005 338,287	(Btmn) 68,434 68,161 63,544   (Btmn) 338,771 519,631 469,216   (Btmn) 426,174 360,112 382,055   (Btmn) 2,089,874 2,331,998 2,628,963   (Btmn) 5,155 16,199 20,579   (Btmn) 135,268 150,523 173,322   (Btmn) 1,959,761 2,197,674 2,476,220   (Btmn) 3,012,216 3,327,780 3,556,745   (Btmn) 2,155,865 2,463,225 2,614,747   (Btmn) 21,55,865 2,463,225 2,614,747   (Btmn) 215,823 274,566 296,344   (Btmn) 96,841 86,564 133,817   (Btmn) 10,039 11,561 14,059   (Btmn) 72,005 72,005 72,005   (Btmn) 72,005 72,005 360,053	(Btmn)68,43468,16163,54461,591(Btmn)338,771519,631469,216550,941(Btmn)426,174360,112382,055322,942(Btmn)2,089,8742,331,9982,628,9632,592,838(Btmn)5,15516,19920,57925,373(Btmn)135,268150,523173,322174,379(Btmn)1,959,7612,197,6742,476,2202,443,832(Btmn)3,012,2163,327,7803,556,7453,592,410(Btmn)2,155,8652,463,2252,614,7472,590,236(Btmn)215,823274,566296,344277,099(Btmn)96,84186,564133,817151,172(Btmn)10,03911,56114,05916,267(Btmn)72,00572,00572,00572,005(Btmn)72,00572,005360,053376,296	(Btmn)68,43468,16163,54461,59155,626(Btmn)338,771519,631469,216550,941701,162(Btmn)426,174360,112382,055322,942303,186(Btmn)2,089,8742,331,9982,628,9632,592,8382,576,516(Btmn)5,15516,19920,57925,37322,909(Btmn)135,268150,523173,322174,379173,317(Btmn)1,959,7612,197,6742,476,2202,443,8322,426,108(Btmn)3,012,2163,327,7803,556,7453,592,4103,677,700(Btmn)2,155,8652,463,2252,614,7472,590,2362,646,872(Btmn)215,823274,566296,344277,099282,696(Btmn)96,84186,564133,817151,172160,839(Btmn)10,03911,56114,05916,26718,470(Btmn)10,03911,56114,05972,00572,005(Btmn)72,00572,00572,00572,00572,005(Btmn)338,287343,503360,053376,296402,376	(Btmn)68,43468,16163,54461,59155,62661,124(Btmn)338,771519,631469,216550,941701,162581,776(Btmn)426,174360,112382,055322,942303,186411,980(Btmn)2,089,8742,331,9982,628,9632,592,8382,576,5162,653,811(Btmn)5,15516,19920,57925,37322,90922,909(Btmn)135,268150,523173,322174,379173,317192,398(Btmn)1,959,7612,197,6742,476,2202,443,8322,426,1082,484,322(Btmn)3,012,2163,327,7803,556,7453,592,4103,677,7003,734,739(Btmn)2,155,8652,463,2252,614,7472,590,2362,646,8722,673,340(Btmn)21,55,8652,463,2252,614,7472,590,2362,646,8722,673,340(Btmn)96,84186,564133,817151,172160,839160,839(Btmn)96,84186,564133,817151,172160,839160,839(Btmn)10,03911,56114,05916,26718,47018,470(Btmn)72,00572,00572,00572,00572,00572,005(Btmn)72,00572,00572,00572,00572,00572,005(Btmn)72,00572,00572,00572,00572,00572,005(Btmn)338,287343,503360,053376,296402,376	(Btmn)68,43468,16163,54461,59155,62661,12462,759(Btmn)338,771519,631469,216550,941701,162581,776610,864(Btmn)426,174360,112382,055322,942303,186411,980411,980(Btmn)426,174360,112382,055322,942303,186411,980411,980(Btmn)5,05516,19920,57925,37322,90922,90922,909(Btmn)135,268150,523173,322174,379173,317192,398212,311(Btmn)1,959,7612,197,6742,476,2202,443,8322,426,1082,484,3222,570,562(Btmn)3,012,2163,327,7803,556,7453,592,4103,677,7003,734,7393,855,719(Btmn)2,155,8652,463,2252,614,7472,590,2362,646,8722,673,3402,766,907(Btmn)2,155,8652,463,2252,614,7472,590,2362,646,8722,673,3402,766,907(Btmn)21,55,8652,463,2252,614,7472,590,2362,646,8722,673,3402,766,907(Btmn)96,84186,564133,817151,172160,839160,839160,839(Btmn)10,03911,56114,05916,26718,47018,47018,470(Btmn)72,00572,00572,00572,00572,00572,00572,00572,005(Btmn)338,287343,503360,053376,286 </td

### Key Assumptions and Financial Ratios

FY December 31	Unit	2019	2020	2021	2022	2023	2024F	2025F	2026F
Growth									
YoY loan growth	(%)	3.24	11.59	12.73	(1.37)	(0.63)	3.00	4.00	5.00
YoY non-NII growth	(%)	10.85	(11.34)	(1.50)	8.05	2.36	5.85	3.10	2.60
Profitability									
Yield on earn'g assets	(%)	4.40	3.68	3.13	3.27	4.32	4.33	4.18	4.18
Cost on int-bear'g liab	(%)	1.46	0.93	0.73	0.76	1.28	1.40	1.33	1.33
Spread	(%)	2.94	2.75	2.40	2.51	3.05	2.92	2.84	2.86
Net interest margin	(%)	3.16	2.88	2.49	2.60	3.22	3.12	3.04	3.06
ROE	(%)	9.09	4.91	6.14	9.15	9.40	9.24	9.16	9.50
ROA	(%)	1.02	0.53	0.63	0.94	1.01	1.04	1.08	1.15
Asset Quality									
NPLs/Total Loans	(%)	4.90	4.55	4.03	3.86	3.83	3.95	4.00	4.00
LLR/NPLs	(%)	131.76	140.49	162.27	172.49	174.29	183.68	192.54	201.46
Provision expense/Total loans	(%)	1.16	2.03	1.31	0.93	1.43	1.30	1.20	1.15
Liquidity									
Loans/Deposits & borrowings	(%)	92.77	91.46	95.65	94.58	91.77	93.64	94.27	95.05
Efficiency									
Cost to income ratio	(%)	50.29	44.48	45.96	44.06	41.97	43.05	42.59	41.55
Capital Fund									
Capital adequacy ratio	(%)	19.00	19.11	20.12	19.80	20.70	20.48	20.95	21.32
Tier-1	(%)	15.24	15.79	16.86	16.69	17.62	17.43	18.00	18.49
Tier-2	(%)	3.76	3.32	3.26	3.11	3.09	3.05	2.95	2.83

### Krung Thai Bank PLC



### **Financial statement**

### **Profit and Loss Statement**

FY December 31	Unit	2Q22	3Q22	4Q22	1Q23	2Q23	3Q23	4Q23	1Q24
Interest & dividend income	(Btmn)	27,260	28,758	31,248	34,105	36,872	39,650	41,741	40,881
Interest expense	(Btmn)	5,441	5,864	6,642	8,486	9,101	9,983	11,379	11,319
Net interest income	(Btmn)	21,818	22,894	24,606	25,619	27,771	29,667	30,362	29,561
Non-interest income	(Btmn)	7,446	8,321	9,913	9,254	7,810	8,661	8,967	10,736
Non-interest expenses	(Btmn)	12,517	14,314	15,696	13,650	14,028	16,733	17,745	17,731
Earnings before tax & provision	(Btmn)	16,747	16,902	18,823	21,223	21,552	21,596	21,583	22,567
Provision	(Btmn)	5,669	5,667	7,532	8,104	7,754	8,157	13,070	8,029
Pre-tax profit	(Btmn)	11,079	11,235	11,291	13,120	13,798	13,438	8,513	14,538
Тах	(Btmn)	1,996	2,270	2,494	2,531	2,864	2,774	1,733	2,936
Equities & minority interest	(Btmn)	724	516	688	522	778	382	670	524
Core net profit	(Btmn)	8,358	8,450	8,109	10,067	10,156	10,282	6,111	11,078
Extra item	(Btmn)	0	0	0	0	0	0	0	0
Net profit	(Btmn)	8,358	8,450	8,109	10,067	10,156	10,282	6,111	11,078
EPS	(Bt)	0.60	0.60	0.58	0.72	0.73	0.74	0.44	0.79

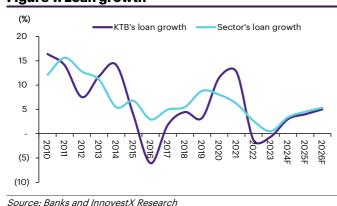
### **Balance Sheet**

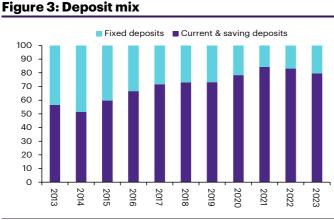
Unit	2Q22	3Q22	4Q22	1Q23	2Q23	3Q23	4Q23	1Q24
(Btmn)	55,511	55,416	61,591	58,387	52,855	50,195	55,626	57,194
(Btmn)	542,875	584,544	550,941	644,561	632,696	565,748	701,162	564,831
(Btmn)	275,294	319,301	322,942	240,922	274,787	289,152	303,186	411,980
(Btmn)	2,634,917	2,611,892	2,592,838	2,582,256	2,578,124	2,630,244	2,576,516	2,618,151
(Btmn)	20,639	22,510	25,373	26,367	18,359	21,926	22,909	23,889
(Btmn)	174,969	177,329	174,379	181,601	169,268	171,303	173,317	172,757
(Btmn)	2,480,587	2,457,073	2,443,832	2,427,022	2,427,215	2,480,867	2,426,108	2,469,283
(Btmn)	3,565,046	3,691,704	3,592,410	3,569,070	3,610,274	3,627,349	3,677,700	3,717,055
(Btmn)	2,603,600	2,601,631	2,590,236	2,620,709	2,579,084	2,611,351	2,646,872	2,602,050
(Btmn)	259,142	301,874	277,099	220,229	280,320	242,497	282,696	333,140
(Btmn)	155,545	169,528	151,172	150,588	159,205	162,153	160,839	158,558
(Btmn)	3,195,111	3,314,320	3,199,847	3,162,214	3,206,334	3,218,603	3,256,853	3,280,338
(Btmn)	14,548	15,438	16,267	17,188	16,596	17,538	18,470	19,321
(Btmn)	72,005	72,005	72,005	72,005	72,005	72,005	72,005	72,005
(Btmn)	355,387	361,946	376,296	389,667	387,344	391,208	402,376	417,396
(Bt)	25.42	25.89	26.91	27.87	27.70	27.98	28.78	29.85
	(Btmn) (Btmn) (Btmn) (Btmn) (Btmn) (Btmn) (Btmn) (Btmn) (Btmn) (Btmn) (Btmn) (Btmn) (Btmn) (Btmn)	(Btmn) 55,511   (Btmn) 542,875   (Btmn) 275,294   (Btmn) 2,634,917   (Btmn) 2,633   (Btmn) 174,969   (Btmn) 2,480,587   (Btmn) 2,603,600   (Btmn) 259,142   (Btmn) 155,545   (Btmn) 3,195,111   (Btmn) 14,548   (Btmn) 72,005   (Btmn) 355,387	(Btmn) 55,511 55,416   (Btmn) 542,875 584,544   (Btmn) 275,294 319,301   (Btmn) 2,634,917 2,611,892   (Btmn) 2,634,917 2,611,892   (Btmn) 20,639 22,510   (Btmn) 174,969 177,329   (Btmn) 2,480,587 2,457,073   (Btmn) 3,565,046 3,691,704   (Btmn) 2,603,600 2,601,631   (Btmn) 259,142 301,874   (Btmn) 155,545 169,528   (Btmn) 3,195,111 3,314,320   (Btmn) 14,548 15,438   (Btmn) 72,005 72,005   (Btmn) 72,005 72,005   (Btmn) 355,387 361,946	(Btmn) 55,511 55,416 61,591   (Btmn) 542,875 584,544 550,941   (Btmn) 275,294 319,301 322,942   (Btmn) 2,634,917 2,611,892 2,592,838   (Btmn) 20,639 22,510 25,373   (Btmn) 174,969 177,329 174,379   (Btmn) 2,480,587 2,457,073 2,443,832   (Btmn) 3,565,046 3,691,704 3,592,410   (Btmn) 2,603,600 2,601,631 2,590,236   (Btmn) 259,142 301,874 277,099   (Btmn) 155,545 169,528 151,172   (Btmn) 155,545 169,528 151,172   (Btmn) 14,548 15,438 16,267   (Btmn) 14,548 15,438 16,267   (Btmn) 72,005 72,005 72,005   (Btmn) 355,387 361,946 376,296	(Btmn) 55,511 55,416 61,591 58,387   (Btmn) 542,875 584,544 550,941 644,561   (Btmn) 275,294 319,301 322,942 240,922   (Btmn) 2,634,917 2,611,892 2,592,838 2,582,256   (Btmn) 20,639 22,510 25,373 26,367   (Btmn) 174,969 177,329 174,379 181,601   (Btmn) 2,480,587 2,457,073 2,443,832 2,427,022   (Btmn) 3,565,046 3,691,704 3,592,410 3,569,070   (Btmn) 2,603,600 2,601,631 2,590,236 2,620,709   (Btmn) 2,591,42 301,874 277,099 220,229   (Btmn) 155,545 169,528 151,172 150,588   (Btmn) 3,195,111 3,314,320 3,199,847 3,162,214   (Btmn) 14,548 15,438 16,267 17,188   (Btmn) 72,005 72,005 72,005 72,005	(Btmn) 55,511 55,416 61,591 58,387 52,855   (Btmn) 542,875 584,544 550,941 644,561 632,696   (Btmn) 275,294 319,301 322,942 240,922 274,787   (Btmn) 2,634,917 2,611,892 2,592,838 2,582,256 2,578,124   (Btmn) 20,639 22,510 25,373 26,367 18,359   (Btmn) 174,969 177,329 174,379 181,601 169,268   (Btmn) 2,480,587 2,457,073 2,443,832 2,427,022 2,427,215   (Btmn) 3,565,046 3,691,704 3,592,410 3,569,070 3,610,274   (Btmn) 2,603,600 2,601,631 2,590,236 2,620,709 2,579,084   (Btmn) 2,59,142 301,874 277,099 220,229 280,320   (Btmn) 155,545 169,528 151,172 150,588 159,205   (Btmn) 3,195,111 3,314,320 3,199,847 3,162,214 3,206,334 <td>(Btmn)55,51155,41661,59158,38752,85550,195(Btmn)542,875584,544550,941644,561632,696565,748(Btmn)275,294319,301322,942240,922274,787289,152(Btmn)2,634,9172,611,8922,592,8382,582,2562,578,1242,630,244(Btmn)20,63922,51025,37326,36718,35921,926(Btmn)174,969177,329174,379181,601169,268171,303(Btmn)2,480,5872,457,0732,443,8322,427,0222,427,2152,480,867(Btmn)3,565,0463,691,7043,592,4103,569,0703,610,2743,627,349(Btmn)2,603,6002,601,6312,590,2362,620,7092,579,0842,611,351(Btmn)259,142301,874277,099220,229280,320242,497(Btmn)155,545169,528151,172150,588159,205162,153(Btmn)3,195,1113,314,3203,199,8473,162,2143,206,3343,218,603(Btmn)14,54815,43816,26717,18816,59617,538(Btmn)72,00572,00572,00572,00572,00572,005(Btmn)355,387361,946376,296389,667387,344391,208</td> <td>(Btmn)55,51155,41661,59158,38752,85550,19555,626(Btmn)542,875584,544550,941644,561632,696565,748701,162(Btmn)275,294319,301322,942240,922274,787289,152303,186(Btmn)2,634,9172,611,8922,592,8382,582,2562,578,1242,630,2442,576,516(Btmn)20,63922,51025,37326,36718,35921,92622,909(Btmn)174,969177,329174,379181,601169,268171,303173,317(Btmn)2,480,5872,457,0732,443,8322,427,0222,427,2152,480,8672,426,108(Btmn)3,565,0463,691,7043,592,4103,569,0703,610,2743,627,3493,677,700(Btmn)2,603,6002,601,6312,590,2362,620,7092,579,0842,611,3512,646,872(Btmn)2,503,412301,874277,099220,229280,320242,497282,696(Btmn)155,545169,528151,172150,588159,205162,153160,839(Btmn)14,54815,43816,26717,18816,59617,53818,470(Btmn)72,00572,00572,00572,00572,00572,00572,00572,005(Btmn)14,54815,43816,26717,18816,59617,53818,470(Btmn)72,00572,00572,00572,00572,005<t< td=""></t<></td>	(Btmn)55,51155,41661,59158,38752,85550,195(Btmn)542,875584,544550,941644,561632,696565,748(Btmn)275,294319,301322,942240,922274,787289,152(Btmn)2,634,9172,611,8922,592,8382,582,2562,578,1242,630,244(Btmn)20,63922,51025,37326,36718,35921,926(Btmn)174,969177,329174,379181,601169,268171,303(Btmn)2,480,5872,457,0732,443,8322,427,0222,427,2152,480,867(Btmn)3,565,0463,691,7043,592,4103,569,0703,610,2743,627,349(Btmn)2,603,6002,601,6312,590,2362,620,7092,579,0842,611,351(Btmn)259,142301,874277,099220,229280,320242,497(Btmn)155,545169,528151,172150,588159,205162,153(Btmn)3,195,1113,314,3203,199,8473,162,2143,206,3343,218,603(Btmn)14,54815,43816,26717,18816,59617,538(Btmn)72,00572,00572,00572,00572,00572,005(Btmn)355,387361,946376,296389,667387,344391,208	(Btmn)55,51155,41661,59158,38752,85550,19555,626(Btmn)542,875584,544550,941644,561632,696565,748701,162(Btmn)275,294319,301322,942240,922274,787289,152303,186(Btmn)2,634,9172,611,8922,592,8382,582,2562,578,1242,630,2442,576,516(Btmn)20,63922,51025,37326,36718,35921,92622,909(Btmn)174,969177,329174,379181,601169,268171,303173,317(Btmn)2,480,5872,457,0732,443,8322,427,0222,427,2152,480,8672,426,108(Btmn)3,565,0463,691,7043,592,4103,569,0703,610,2743,627,3493,677,700(Btmn)2,603,6002,601,6312,590,2362,620,7092,579,0842,611,3512,646,872(Btmn)2,503,412301,874277,099220,229280,320242,497282,696(Btmn)155,545169,528151,172150,588159,205162,153160,839(Btmn)14,54815,43816,26717,18816,59617,53818,470(Btmn)72,00572,00572,00572,00572,00572,00572,00572,005(Btmn)14,54815,43816,26717,18816,59617,53818,470(Btmn)72,00572,00572,00572,00572,005 <t< td=""></t<>

FY December 31	Unit	2Q22	3Q22	4Q22	1Q23	2Q23	3Q23	4Q23	1Q24
Growth									
YoY loan growth	(%)	5.99	2.03	(1.37)	(2.88)	(2.16)	0.70	(0.63)	1.39
YoY non-NII growth	(%)	(2.00)	19.23	18.20	12.70	4.89	4.09	(9.54)	16.01
Profitability									
Yield on earn'g assets	(%)	3.13	3.30	3.58	3.93	4.24	4.55	4.73	4.56
Cost on int-bear'g liab	(%)	0.71	0.77	0.87	1.13	1.21	1.32	1.49	1.46
Spread	(%)	2.41	2.53	2.71	2.80	3.03	3.23	3.24	3.09
Net interest margin	(%)	2.50	2.63	2.82	2.96	3.20	3.40	3.44	3.30
ROE	(%)	9.33	9.42	8.79	10.51	10.46	10.57	6.16	10.81
ROA	(%)	0.94	0.92	0.90	1.13	1.13	1.13	0.66	1.19
Asset Quality									
NPLs/Total Loans	(%)	3.96	4.01	3.90	3.97	3.83	3.74	3.86	3.77
LLR/NPLs	(%)	167.54	169.31	172.49	177.10	171.31	174.25	174.29	174.83
Provision expense/Total loans	(%)	0.86	0.86	1.16	1.25	1.20	1.25	2.01	1.24
Liquidity									
Loans/Deposits & borrowings	(%)	95.50	94.25	94.58	93.18	94.15	94.83	91.77	94.84
Efficiency									
Cost to income ratio	(%)	40.73	43.99	45.77	38.35	37.80	40.27	39.03	34.59
Capital Fund									
Capital adequacy ratio	(%)	20.50	20.63	19.80	19.75	20.06	20.47	20.70	20.50
Tier-1	(%)	16.28	16.47	16.69	16.55	16.86	17.37	17.62	17.33
Tier-2	(%)	4.23	4.16	3.11	3.20	3.20	3.10	3.09	3.17



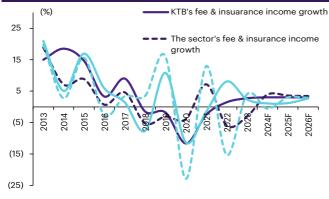
### Appendix Figure 1: Loan growth





Source: Banks and InnovestX Research

### Figure 5: Non-NII and fee income growth



Source: Banks and InnovestX Research

### Figure 7: NPL ratio

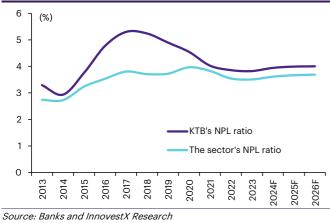
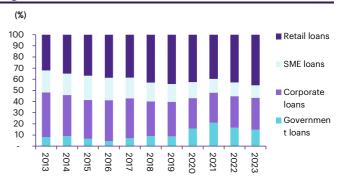
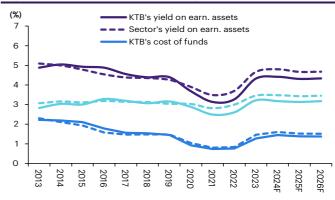


Figure 2: Loan breakdown



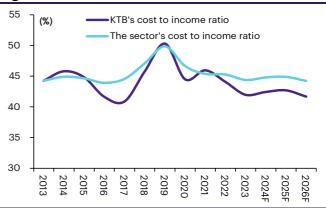
Source: Banks and InnovestX Research

### Figure 4: NIM, yield on earning assets, cost of funds



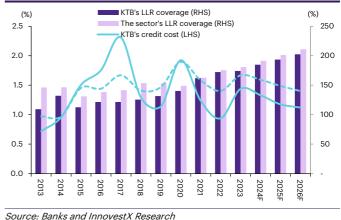
Source: Banks and InnovestX Research

### Figure 6: Cost to income ratio



Source: Banks and InnovestX Research

### Figure 8: LLR coverage





### Figure 9: Valuation summary (price as of Apr 29, 2024)

	Rating	Price	Target	ETR	P	P/E (x)		EPS g	EPS growth (%)		P/BV (x)			ROE (%)			Div. Yield (%)		%)
		(Bt/Sh)	(Bt/Sh)	(%)	23A	24F	25F	23A	24F	25F	23A	24F	25F	23A	24F	25F	23A	24F	25F
BAY	Neutral	26.50	29.0	12.5	5.9	6.5	6.2	7	(9)	5	0.6	0.5	0.5	9	8	8	3.4	3.1	3.2
BBL	Outperform	136.50	180.0	37.7	6.3	6.2	6.2	42	1	1	0.5	0.5	0.4	8	8	7	5.1	5.9	6.2
KBANK	Neutral	129.50	140.0	13.1	7.2	7.1	6.5	19	1	10	0.6	0.5	0.5	8	8	8	5.0	5.0	5.4
ККР	Neutral	52.00	45.0	(7.7)	8.1	9.2	7.1	(28)	(12)	30	0.8	0.7	0.7	9	8	10	5.8	5.8	5.8
КТВ	Outperform	16.60	22.0	38.4	6.3	6.0	5.7	9	5	6	0.6	0.5	0.5	9	9	9	5.2	5.8	6.2
SCB	No rec	106.00			8.2	7.9	7.4	16	3	8	0.8	0.7	0.7	9	9	10	9.8	10.1	10.9
TCAP	Neutral	48.75	54.0	17.3	7.7	7.6	7.2	38	2	5	0.8	0.7	0.7	10	9	9	6.6	6.6	6.9
TISCO	Neutral	96.75	103.0	14.4	10.6	11.0	11.0	1	(3)	0	1.8	1.8	1.8	17	16	16	8.0	8.0	8.0
ттв	Neutral	1.82	1.9	8.1	9.6	8.5	8.3	30	12	3	0.8	0.7	0.7	8	9	9	5.8	6.5	6.6
Average					7.8	7.8	7.3	15	(0)	7	0.8	0.7	0.7	10	9	10	6.1	6.3	6.6

Source: InnovestX Research

#### Disclaimer

The information in this report has been obtained from sources believed to be reliable. However, its accuracy or completeness is not guaranteed. Any opinions expressed herein reflect our judgment at this date and are subject to change without notice. This report is for information only. It is not to be construed as an offer, or solicitation of an offer to sell or buy any securities. We accept no liability for any loss arising from the use of this document. We or our associates may have an interest in the companies mentioned therein.

InnovestX Securities Company Limited ("INVX") is wholly owned by SCB X Public Company Limited ("SCBX") and The Siam Commercial Bank Public Company Limited ("SCB") is majority-owned by SCBX. Any information related to SCB is for sector comparison purpose.

This document is prepared by InnovestX Securities Company Limited ("INVX") which is wholly owned by SCB X Public Company Limited ("SCBX"). The Siam Commercial Bank Public Company Limited, which is majority-owned by SCBX, acts as financial advisor of the LH Hotel Leasehold Real Estate Investment Trust. Any opinions, news, research, analyses, prices, statements, forecasts, projections and/or other information contained in this document (the "Information") is provided as general information purposes only and shall not be construed as individualized recommendation of an offer to buy or sell or the solicitation of an offer to buy or sell any securities. INVX and/or its directors, officers and employees shall not be liable for any direct, indirect, incidental, special or consequential loss or damage, resulting from the use of or reliance on the Information, including without limitation to, damages for loss of profits. The investors shall use the Information in association with other information and opinion, including their own judgment in making investment decision. The Information is obtained from sources believed to be reliable, and INVX cannot guarantee the accuracy, completeness and/or correctness of the Information.

INVX reserves the right to modify the Information from time to time without notice and in its sole discretion. This document is delivered to intended recipient(s) only and is not permitted to reproduce, retransmit, disseminate, sell, distribute, republish, circulate or commercially exploit the Information in any manner without the prior written consent of INVX.

Futures and Options trading carry a high level of risk with the potential for substantial losses, and are not suitable for all persons. Before deciding to trade Futures and Options, you should carefully consider your financial position, investment objectives, level of experience, and risk appetite if Futures and Options trading are appropriate. The possibility exists that you could sustain a loss of some or all of your initial investment. You should be aware of all the risks associated with Futures and Options trading, and you are advised to rely on your own judgment while making investment decision and/or should seek advice from professional investment advisor if you have any doubts.

This document is delivered to intended recipient(s) only and is not permitted to reproduce, retransmit, disseminate, sell, distribute, republish, circulate or commercially exploit the Information in any manner without the prior written consent of INVX.

© Copyright 2022 InnovestX Securities Co., Ltd. All right reserved.

#### CG Rating 2023 Companies with CG Rating

#### Companies with Excellent CG Scoring

7UP, AAV, ABM, ACE, ACG, ADB, ADD, ADVANC, AEONTS, AF, AGE, AH, AHC, AIRA, AIT, AJ, AKP, AKR, ALLA, ALT, AMA, AMARIN, AMATA, AMATAV, ANAN, AOT, AP, APCO, APCS, ARIP, ARROW, ASEFA, ASK, ASP, ASW, ATP30, AUCT, AWC, AYUD, B, BA, BAFS, BAM, BANPU, BAY, BBGI, BBIK, BBL, BC, BCH, BCP, BCPG, BDMS, BEC, BEM, BEYOND, BGC, BGRIM, BH, BIZ, BJC, BJCHI, BKI, BLA, BOL, BPP, BRI, BROOK, BRR, BTS, BTW, BWG, BYD, CBG, CENTEL, CFRESH, CHASE, CHEWA, CHG, CHOW, CIMBT, CIVIL, CK, CKP, CM, CNT, COLOR, COM7, COTTO, CPALL, CPAXT, CPF, CPI, CPL, CPN, CPW, CRC, CRD, CSC, CSS, CV, DCC, DDD, DELTA, DEMCO, DMT, DOHOME, DRT, DUSIT, EA, EASTW, ECF, ECL, EE, EGCO, EPG, BCW, ETC, ETE, FE, FLOYD, FN, FPI, FPT, FSX, FVC, GBX, GC, GCAP, GENCO, GFPT, GGC, GLAND, GLOBAL, GPSC, GRAMMY, GULF, GUNKUL, HANA, HARN, HENG, HMPRO, HPT, HTC, ICC, ICHI, ICN, III, ILINK, ILM, IMH, IND, INET, INTUCH, IP, IRC, IRPC, ITC, ITEL, IVL, JAS, JTS, KBANK, KCC, KCE, KEX, KKP, KSL, KTB, KTC, KTMS, KUMNEL, KLNI, LALIN, LANNA, LH, LHFG, LIT, LOXLEY, LPN, LRH, LST, M, MAJOR, MALEE, MATCH, MBK, MC, M-CHAI, MCOT, MEGA, MFC, MFEC, MILL, MINT, MONO, MOONG, MSC, MST, MTC, MTI, NC, NCL, NDR, NER, NKI, NOBLE, NRF, NTV, NVD, NWR, NYT, OCC, OISHI', ONEE, OR, ORI, OSP, OTO, PAP, PATO, PB, PCSGH, PDG, PDJ, PG, PHOL, PIMO, PJW, PLANB, PLAT, PLUS, PM, POLY, PORT, PPP, PPS, PR9, PRG, PRINC, PRM, PRTR, PSH, PSL, PT, PT, CPT, PTTEP, PTTEC, Q-CON, QH, QTC, RATCH, RBF, RPH, RS, RT, S, S&J, SA, SABINA, SAK, SAMART, SAMTEL, SAPPE, SAT, SBNEXT, SC, SCB, SCC, SCG, SCGP, SCGP, SCF, SCF, SCE, SCC, SCG, SCGP, SCG, SCGP, SCH, SDC, SEAFCO, SEAOIL, SECURE, SELIC, SENA, SENX, SFF<sup>2</sup></sup>, SFT, SGC, SGF, SGP, SHR, SICT, SIN, SIS, SITHAI, SJWD, SKR, SM, SMPC, SMT, SNC, SNNP, SNP, SO, SPALI, SPC, SPG, SR, SSC, SST, SSC, STA, STC, STEC, STGT, STI, SUS, SUTHA, SVI, SVT, SYMEX, SYNTEC, TACC, TAE, TCAP, TCMC, TEAMG, TEGH, TFG, TFMAMA, TGE, TGH, THANA, THANN, THCOM, THIP, THRE, THREL, TIDLOR, TIPH, TISCO, TK, TNT, TKX, TVI, TNK, TNA, TOA, TOA, TOG, TOP, TPBI, TPCS, TPIPL, TPIPP, TPS, TQM, TQR, TRT, TRUE, TRV, TSC

#### **Companies with Very Good CG Scoring**

2S, A5, AAI, AIE, ALUCON, AMR, APURE, ARIN, AS, ASIA, ASIAN, ASIMAR, ASN, AURA, BR, BSBM, BTG, CEN, CGH, CH, CHIC, CI, CIG, CMC, COMAN, CSP, DOD, DPAINT, DV8, EFORL, EKH, ESSO, ESTAR, EVER, FORTH, FSMART, FTI, GEL, GPI, HEALTH, HUMAN, IFS, INSET, IT, J, JCKH, JDF, JKN, JMART, JUBILE, K, KCAR, KGI, KIAT, KISS, KK, KTIS, KWC, KWM, LDC, LEO, LHK, MACO, METCO, MICRO, MK, MVP, NCAP, NOVA, NTSC, PACO, PIN, PQS, PREB, PRI, PRIME, PROEN, PROS, PROUD, PSTC, PTECH, PYLON, RCL, SALEE, SANKO, SCI, SCN, SE, SE-ED, SFLEX, SINGER, SKN, SONIC, SORKON, SPVI, SSP, SST, STANLY, STP, SUPER, SVOA, SWC, TCC, TEKA, TFM, TMILL, TNP, TPLAS, TPOLY, TRC, TRU, TRUBB, TSE, VRANDA, WAVE, WFX, WIIK, WIN, WP, XO

#### Companies with Good CG Scoring

24CS, AMANAH, AMARC, AMC, APP, ASAP, BCT, BE8, BIG, BIOTEC, BLESS, BSM, BVG, CAZ, CCET, CHARAN, CHAYO, CHOTI, CITY, CMAN, CMR, CRANE, CWT, DHOUSE, DTCENT, EASON, FNS, FTE, GIFT, GJS, GTB, GTV, GYT, HL, HTECH, HYDRO, IIG, INGRS, INSURE, IRCP, ITD, ITNS, JCK, JMT, JR, JSP, KBS, KGEN, KJL, L&E, LEE, MASTER, MBAX, MEB, MENA, META, MGT, MITSIB, MJD, MOSHI, MUD, NATION, NNCL, NPK, NSL, NV, OGC, PAF, PCC, PEACE, PICO, PK, PL, PLANET, PLE, PMTA, PPM, PRAKIT, PRAPAT, PRECHA, PRIN, PSG, RABBIT, READY, RJH, RSP, RWI, S11, SAAM, SAF, SAMCO, SAWAD, SCAP, SCP, SIAM, SKE, SKY, SMART, SMD, SMIT, SOLAR, SPA, STECH, STPI, SVR, TC, TCCC<sup>3</sup>, TEAM, TFI, TIGER, TITLE, TKC, TMI, TNH, TPA, TPAC, TRITN, UBA, UMI, UMS, UTP, VARO, VPO, W, WARRIX, WORK, WPH, YONG, ZIGA

#### **Corporate Governance Report**

The material contained in this publication is for general information only and is not intended as advice on any of the matters discussed herein. Readers and others should perform their own independent analysis as to the accuracy or completeness or legality of such information. The Thai Institute of Directors, its officers, the authors and editor make no representation or warranty as to the accuracy, completeness or legality of any of the information contained herein. By accepting this document, each recipient agrees that the Thai Institute of Directors Association, its officers, the authors and editor shall not have any liability for any information contained in, or for any omission from, this publication. The survey result is as of the date appearing in the Corporate Governance Report of Thai Listed Companies. As a result, the survey result may be changed after that date. InnovestX Securities Company Limited does not conform nor certify the accuracy of such survey result.

To recognize well performers, the list of companies attaining "Good", "Very Good" and "Excellent" levels of recognition (Not including listed companies qualified in the "no announcement of the results" clause from 1 January 2022 to 31 October 2023) is publicized.

2015HI was voluntarily delisted from the Stock Exchange of Thailand, effectively on September 6, 2023 2SFP was voluntarily delisted from the Stock Exchange of Thailand, effectively on July 19, 2023

<sup>3</sup>TCCC was voluntarily delisted from the Stock Exchange of Thailand effectively on August 25, 2023

#### Anti-corruption Progress Indicator

#### Certified (ໄດ້ຮັບກາຣຣັບຮອง)

2S, 7UP, AAI, ADVANC, AF, AH, AI, AIE, AIRA, AJ, AKP, AMA, AMANAH, AMATA, AMATAV, AP, APCS, AS, ASIAN, ASK, ASP, AWC, AYUD, B, BAFS, BAM, BANPU, BAY, BBGI, BBL, BCH, BCP, BCPG, BE8, BEC, BEYOND, BGC, BGRIM, BKI, BLA, BPP, BROOK, BRR, BSBM, BTS, BWG, CEN, CENTEL, CFRESH, CGH, CHEWA, CHOTI, CHOW, CIG, CIMBT, CM, CMC, COM7, CPALL, CPAXT, CPF, CPL, CPL, CPN, CPW, CRC, CSC, DCC, DELTA, DEMCO, DIMET, DOHOME, DRT, DUSIT, EA, EASTW, ECF, EGCO, EP, EPG, ERW, ESTAR, ETC, ETE, FNS, FPI, FPT, FSMART, FTE, GBX, GC, GCAP, GEL, GFPT, GGC, GJS, GPI, GPSC, GSTEEL, GULF, GUNKUL, HANA, HARN, HENG, HMPRO, HTC, ICC, ICHI, IFS, III, ILINK, ILM, INET, INOX, INSURE, INTUCH, IRPC, ITEL, IVL, JAS, JKN, JR, JTS, KASET, KBANK, KBS, KCAR, KCCAMC, KCE, KGEN, KGI, KKP, KSL, KTB, KTC, L&E, LANNA, LHFG, LHK, LPN, LRH, M, MAJOR, MALEE, MATCH, MBKAX, MBK, MC, MCOT, META, MFC, MTEC, MILL, MINT, MONO, MOONG, MSC, MST, MTC, MTI, NATION, NCAP, NEP, NKI, NOBLE, NRF, NWR, OCC, OGC, OR, ORI, PAP, PATO, PB, PCSGH, PDG, PDJ, PG, PHOL, PIMO, PK, PL, PLANB, PLANET, PLAT, PM, PPP, PPPM, PPS, PR9, PREB, PRG, PRINC, PRM, PROS, PSH, PSL, PSTC, PT, PTECH, PTG, PTT, PTTEP, PTTGC, PYLON, Q-CON, QH, QLT, QTC, RABBIT, RATCH, RML, RS, RWI, S&J, SAAM, SABINA, SAK, SAPPE, SAT, SC, SCC, SCC, SCG, SCGP, SCM, SCN, SEAOIL, SE-ED, SELIC, SENA, SGC, SGP, SIRI, SITHAI, SKR, SMIT, SMK, SMPC, SNC, SNP, SORKON, SPACK, SPALI, SPC, SPI, SPRC, SRICHA, SSF, SSP, SSSC, SST, STA, STGT, STOWER, SUSCO, SVI, SVINCS, NYNES, TAG, TAKUNI, TASCO, TCAP, TCAC, TFG, TFI, TFMAMA, TGE, TGH, THANI, THCOM, THIP, THRE, THREL, TIDLOR, TIPCO, TISCO, TKS, TKT, TMD, TMILL, TMT, TNITY, NL, TNP, TNR, TOG, TOPP, TPA, TPCS, TRT, TRU, TSC, STI, STTH, TTA, TTB, TTCL, TU, TVDH, TVO, TWPC, UBE, UBIS, UEC, UKEM, UOBKH, UV, VCOM, VGI, VIH, WACOAL, WHA, WHAUP, WICE, WIIK, XO, YUASA, ZEN, ZIGA

#### Declared (ประกาศเจตนารมณ์)

ACE, ADB, ALT, AMC, ASW, BLAND, BTG, BYD, CAZ, CBG, CV, DEXON, DMT, EKH, FSX, GLOBAL, GREEN, ICN, IHL, ITC, J, JMART, JMT, LEO, LH, MENA, MITSIB, MODERN, NER, NEX, OSP, PEER, PLUS, POLY, PQS, PRIME, PROEN, PRTR, RBF, RT, SA, SANKO, SCB, SENX, SFLEX, SIS, SKE, SM, SVOA, TBN, TEGH, TIPH, TKN, TPAC, TPLAS, TQM, TRUE, W, WPH, XPG N/A

24CS, 3K-BAT, A, A5, AAV, ABM, ACAP, ACC, ACG, ADD, ADVICE, AEONTS, AFC, AGE, AHC, AIT, AJA, AKR, AKS, ALL, ALLA, ALPHAX, ALUCON, AMARC, AMARIN, AMR, ANAN, ANI, AOT, APCO, APEX, APO, APP, APURE, AQUA, ARIN, ARIP, ARROW, ASAP, ASEFA, ASIA, ASIMAR, ASN, ATP30, AU, AUCT, AURA, B52, BA, BBIK, BC, BCT, BDMS, BEAUTY, BEM, BGT, BH, BIG, BIOTEC, BIS, BIZ, BJC, BJCHI, BKD, BKGI, BLC, BLESS, BLISS, BM, BOL, BPS, BR, BRI, BROCK, BSM, BSRC, BTNC, BTW, BUI, BVG, CCET, CCP, CCYE, CGD, CH, CHARAN, CHASE, CHAYO, CHG, CHIC, CHO, CI, CITY, CIVIL, CK, CKP, CMAN, CMO, CMR, CNT, COCOCO, COLOR, COMAN, CPANEL, CPH, CPR, CPT, CRANE, CRD, CREDIT, CSP, CSR, CSS, CTW, CWT, D, DCON, DDD, DHOUSE, DITTO, DOD, DPAINT, DTCENT, DTCI, DV8, EASON, ECL, EE, EFORL, EMC, ETL, EURO, EVER, F&D, FANCY, FE, FLOYD, FMT, FN, FORTH, FTI, FVC, GABLE, GENCO, GFC, GIFT, GL, GLAND, GLOCON, GLORY, GRAMMY, GRAND, GSC, GTB, GTV, GYT, HEALTH, HFT, HL, HPT, HTECH, HUMAN, HYDRO, 12, IFEC, IIG, IMH, IND, INGRS, INSET, IP, IRC, IRCP, IT, ITD, ITNS, ITTHI, JAK, JCK, JCKH, JCT, JDF, JPARK, JSP, JUBILE, K, KAMART, KC, KCG, KCM, KDH, KEX, KIAT, KISS, KJL, KK, KKC, KLINIQ, KOOL, KTIS, KTMS, KUMWEL, KUN, KWC, KWI, KWM, KYE, LALIN, LDC, LEE, LIT, LOXLEY, LPH, LST, MANRIN, MASTER, MATI, MCA, M-CHAI, MCS, MDX, MEB, MEGA, METCO, MGC, MGI, MGT, MICRO, MIDA, MJD, MK, ML, MORE, MOSHI, MTW, MUD, MVP, NAM, NAT, NC, NCH, NCL, NDR, NEO, NETBAY, NEW, NEWS, NFC, NL, NNCL, NOK, NOVA, NPK, NSL, NTSC, NTV, NUSA, NV, NVD, NYT, OHTL, ONEE, ORN, PACE, PACO, PAF, PANEL, PCC, PEACE, PERM, PF, PHG, PICO, PIN, PJW, PLE, PLT, PMTA, POLAR, PORT, POST, PPM, PRAKIT, PRAPAT, PRECHA, PRI, PRIN, PRO, PROUD, PSG, PSP, PTC, PTL, QTCG, RAM, RCL, READY, RICHY, RJH, ROCK, ROCTEC, ROH, ROJNA, RP, RPC, RPH, RSP, S, S11, SABUY, SAF, SAFARI, SAFE, SALEE, SAM, SAMART, SAMCO, SAMTEL, SAUCE, SAV, SAWAD, SAWANG, SBNEXT, SCAP, SCGD, SCI, SCL, SCP, SDC, SE, SEAFCO, SECURE, SFT, SGF, SHANG, SHR, SIAM, SICT, SIMAT, SINGER, SINO, SISB, SJWD, SK, SKN, SKY, SLM, SLP, SMART, SMD, SMT, SNNP, SO, SOLAR, SONIC, SPA, SPCG, SPG, SPVI, SQ, SR, SRS, SSC, STANLY, STARK, STC, STECH, STHAI, STI, STP, STPI, SUC, SUN, SUPER, SUTHA, SVR, SVT, SWC, SYNEX, TACC, TAN, TAPAC, TC, TCC, TCJ, TCOAT, TEAM, TEAMG, TEKA, TERA, TGPRO, TH, THAI, THANA, THE, THG, THMUI, TIGER, TITLE, TK, TKC, TLI, TM, TMC, TMI, TMW, TNDT, TNH, TNPC, TOA, TPBI, TPCH, TPIPL, TPIPL, TPIPL, TPOLY, TPP, TPS, TQR, TR, TRC, TRITN, TRP, TRUBB, TRV, TSE, TTI, TTT, TTW, TURTLE, TVH, TVT, TWP, TWZ, TYCN, UAC, UBA, UMI, UMS, UNIQ, UP, UPF, UPOIC, UREKA, UTP, UVAN, VARO, VIBHA, VL, VNG, VPO, VRANDA, WARRIX, WAVE, WELL, WFX, WGE, WIN, WINDOW, WINMED, WINNER, WORK, WORLD, WP, YGG, YONG, ZAA

#### Explanations

Companies participating in Thailand's Private Sector Collective Action Coalition Against Corruption programme (Thai CAC) under Thai Institute of Directors (as of November 1, 2023) are categorised into: companies that have declared their intention to join CAC, and companies certified by CAC.